FERROXCUBE

DATA SHEET

PQ20/20 PQ cores and accessories

Supersedes data of February 2002

2004 Sep 01

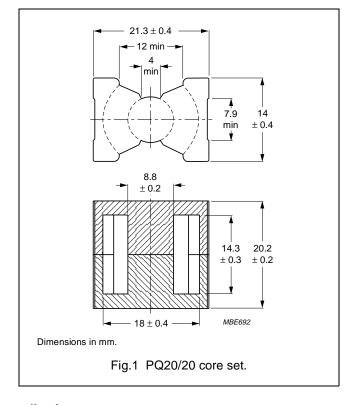


PQ20/20

CORE SETS

Effective core parameters

SYMBOL	PARAMETER	VALUE	UNIT
Σ(I/A)	core factor (C1) 0.731		mm ⁻¹
V _e	effective volume 2850 mm		mm ³
l _e	effective length 45.7		mm
A _e	effective area 62.6 mr		mm ²
A _{min}	minimum area	59.1	mm ²
m	mass of set	≈ 16	g



Core sets for general purpose transformers and power applications

Clamping force for A_L measurements, 30 $\pm 10\ N.$

GRADE	A _L (nH)	$\mu_{\mathbf{e}}$	AIR GAP (μm)	TYPE NUMBER
3C81	160 ±3%	≈ 93	≈ 620	PQ20/20-3C81-A160
•	250 ±3%	≈ 145	≈ 360	PQ20/20-3C81-A250
	315 ±3%	≈ 183	≈ 270	PQ20/20-3C81-A315
•	400 ±3%	≈ 232	≈ 200	PQ20/20-3C81-A400
•	630 ±5%	≈ 366	≈ 120	PQ20/20-3C81-A630
•	3580 ±25%	≈ 2080	≈ 0	PQ20/20-3C81
3C90	160 ±3%	≈ 93	≈ 620	PQ20/20-3C90-A160
•	250 ±3%	≈ 145	≈ 360	PQ20/20-3C90-A250
	315 ±3%	≈ 183	≈ 270	PQ20/20-3C90-A315
	400 ±3%	≈ 232	≈ 200	PQ20/20-3C90-A400
	630 ±5%	≈ 366	≈ 120	PQ20/20-3C90-A630
	2820 ±25%	≈ 1640	≈ 0	PQ20/20-3C90
3C91 des	3580 ±25%	≈ 2080	≈ 0	PQ20/20-3C91
3C94	3150 ±25%	≈ 1830	≈ 0	PQ20/20-3C94
3C96 des	2820 ±25%	≈ 1640	≈ 0	PQ20/20-3C96

2004 Sep 01 2

PQ20/20

GRAI	DE	A _L (nH)	$\mu_{\mathbf{e}}$	AIR GAP (μm)	TYPE NUMBER
3F3		160 ±3%	≈ 93	≈ 620	PQ20/20-3F3-A160
		250 ±3%	≈ 145	≈ 360	PQ20/20-3F3-A250
		315 ±3%	≈ 183	≈ 270	PQ20/20-3F3-A315
		400 ±3%	≈ 232	≈ 200	PQ20/20-3F3-A400
		630 ±5%	≈ 366	≈ 120	PQ20/20-3F3-A630
		2650 ±25%	≈ 1540	≈ 0	PQ20/20-3F3

Properties of core sets under power conditions

	B (mT) at	CORE LOSS (W) at				
GRAD E	H = 250 A/m; f = 25 kHz; T = 100 °C	f = 25 kHz; B = 200 mT; T = 100 °C	f = 100 kHz; B = 100 mT; T = 100 °C	f = 100 kHz; B = 200 mT; T = 100 °C	f = 400 kHz; B = 50 mT; T = 100 °C	f = 500 kHz; B = 50 mT; T = 100 °C
3C81	≥320	≤ 0.66	_	_	_	_
3C90	≥320	≤ 0.35	≤ 0.37	_	_	_
3C91	≥320	_	≤ 0.2 ⁽¹⁾	≤ 1.3 ⁽¹⁾	_	_
3C94	≥320	_	≤ 0.27	≤ 1.7	_	_
3C96	≥340	_	≤ 0.2	≤ 1.3	≤ 0.53	≤ 1.1
3F3	≥320	_	≤ 0.31	_	≤ 0.54	_

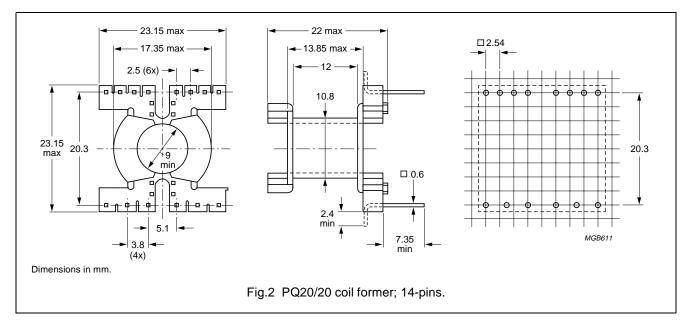
Note

1. Measured at 60 °C.

COIL FORMER

General data 14-pins PQ20/20 coil former

PARAMETER	SPECIFICATION
Coil former material	thermoplastic polyester, glass-reinforced, flame retardant in accordance with "UL 94V-0"; UL file number E69578(M)
Pin material	copper-tin alloy (CuSn), tin-lead alloy (SnPb) plated, transition to lead-free (Sn) ongoing
Maximum operating temperature	155 °C, "IEC 60085", class F
Resistance to soldering heat	"IEC 60068-2-20", Part 2, Test Tb, method 1B, 350 °C, 3.5 s
Solderability	"IEC 60068-2-20", Part 2, Test Ta, method 1



Winding data for 14-pins PQ20/20 coil former

NUMBER OF SECTIONS	MINIMUM WINDING AREA (mm²)	NOMINAL WINDING WIDTH (mm)	AVERAGE LENGTH OF TURN (mm)	TYPE NUMBER
1	36.0	12.0	44.0	CPV-PQ20/20-1S-14P
1	36.0	12.0	44.0	CPV-PQ20/20-1S-14PD

4

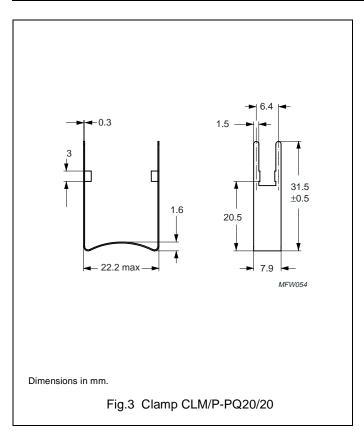
2004 Sep 01

PQ20/20

MOUNTING PARTS

General data

ITEM	REMARKS	TYPE NUMBER
Clamp	phosphorbronze, Sn plated, earth pins solderability acc. to "IEC 60068-2-20", Part 2, Test Ta, method 1: 235 °C, 2 s	CLM/P-PQ20/20



PQ20/20

DATA SHEET STATUS DEFINITIONS

DATA SHEET STATUS	PRODUCT STATUS	DEFINITIONS
Preliminary specification	Development	This data sheet contains preliminary data. Ferroxcube reserves the right to make changes at any time without notice in order to improve design and supply the best possible product.
Product specification	Production	This data sheet contains final specifications. Ferroxcube reserves the right to make changes at any time without notice in order to improve design and supply the best possible product.

DISCLAIMER

Life support applications — These products are not designed for use in life support appliances, devices, or systems where malfunction of these products can reasonably be expected to result in personal injury. Ferroxcube customers using or selling these products for use in such applications do so at their own risk and agree to fully indemnify Ferroxcube for any damages resulting from such application.

PRODUCT STATUS DEFINITIONS

STATUS	INDICATION	DEFINITION
Prototype	prot	These are products that have been made as development samples for the purposes of technical evaluation only. The data for these types is provisional and is subject to change.
Design-in	des	These products are recommended for new designs.
Preferred		These products are recommended for use in current designs and are available via our sales channels.
Support	sup	These products are not recommended for new designs and may not be available through all of our sales channels. Customers are advised to check for availability.

2004 Sep 01 6